

6A, 400V - 600V Super Fast Surface Mount Rectifier

FEATURES

- AEC-Q101 qualified
- Very low profile, typical height of 1.1mm
- 175°C operating junction temperature
- Glass passivated chip junction
- Low conduction loss
- Low leakage current
- High forward surge capability
- Moisture sensitivity level: level 1, per J-STD-020
- RoHS Compliant
- Halogen-free

APPLICATIONS

- DC to DC converter
- Automotive application
- Car lighting
- Snubber
- Freewheeling application

MECHANICAL DATA

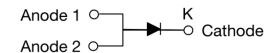
- Case: TO-277A (SMPC4.6U)
- Molding compound meets UL 94V-0 flammability rating
- Terminal: Matte tin plated leads, solderable per J-STD-002
- Meet JESD 201 class 2 whisker test
- Polarity: Indicated by cathode band
- Weight: 0.095g (approximately)

KEY PARAMETERS				
PARAMETER	VALUE	UNIT		
l _F	6	Α		
V_{RRM}	400 - 600	V		
I _{FSM}	100	Α		
T _{J MAX}	175 °C			
Package	TO-277A (SMPC4.6U)			
Configuration	Single die			





TO-277A (SMPC4.6U)



PARAMETER	SYMBOL	TPMR6GH	TPMR6JH	UNIT
Marking code on the device		MR6G	MR6J	
Repetitive peak reverse voltage	V _{RRM}	400 600		V
Reverse voltage, total rms value	V _R (RMS)	280 420		V
Forward current	I _F	6		Α
Surge peak forward current 8.3ms single half sine wave superimposed on rated load	I _{FSM}	100		А
Junction temperature	TJ	-55 to +175		°C
Storage temperature	T _{STG}	-55 to +175		°C

1

Taiwan Semiconductor

THERMAL PERFORMANCE			
PARAMETER	SYMBOL	ТҮР	UNIT
Junction-to-lead thermal resistance ⁽¹⁾	R _{OJL}	9.5	°C/W
Junction-to-ambient thermal resistance ⁽²⁾	Reja	86	°C/W

Notes:

- 1. Mounted on FR4 PCB with 16mm x 16mm Cu pad area
- 2. Free air, mounted on recommended pad

ELECTRICAL SPECIFICATIONS (T _A = 25°C unless otherwise noted)						
PARAMETER		CONDITIONS	SYMBOL	TYP	MAX	UNIT
Forward voltage ⁽¹⁾	TPMR6GH	I _F = 6A, T _J = 25°C	VF	-	1.20	V
	TPMR6JH	I _F = 6A, T _J = 125°C		-	1.00	V
	TPMR6GH	I _F = 6A, T _J = 25°C		-	1.80	V
	TPMR6JH	I _F = 6A, T _J = 125°C		-	-	V
Reverse current @ rated V _R ⁽²⁾		T _J = 25°C	I _R	-	10	μA
		T _J = 125°C		-	500	μA
Junction capacitance		1MHz, V _R = 4.0V	CJ	60	-	pF
Reverse recovery time	TPMR6GH	IF = 0.5A, IR = 1.0A Irr = 0.25A	t _{rr}	-	35	ns
	TPMR6JH			-	40	ns
Reverse recovery time	TPMR6GH	$I_F = 1A$, di/dt = -50A/ μ s $V_R = 30V$	t _{rr}	-	60	ns
	TPMR6JH			-	-	ns

Notes:

- 1. Pulse test with PW = 0.3ms
- 2. Pulse test with PW = 30ms

ORDERING INFORMATION			
ORDERING CODE ⁽¹⁾	PACKAGE	PACKING	
TPMR6xH	TO-277A (SMPC4.6U)	6,000 / Tape & Reel	

Notes:

1. "x" defines voltage from 400V(TPMR6GH) to 600V(TPMR6JH)



CHARACTERISTICS CURVES

(T_A = 25°C unless otherwise noted)

Fig.1 Forward Current Derating Curve

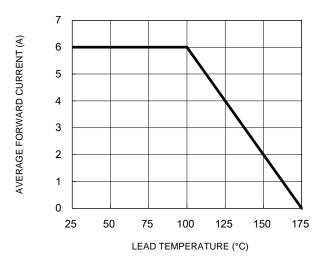


Fig.3 Typical Reverse Characteristics

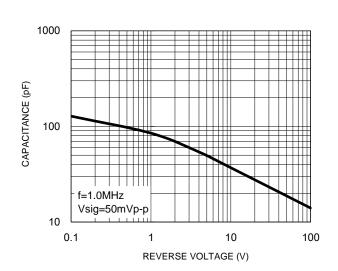
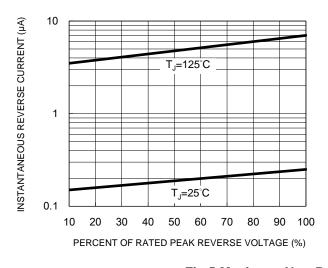


Fig.2 Typical Junction Capacitance

Fig.4 Typical Forward Characteristics



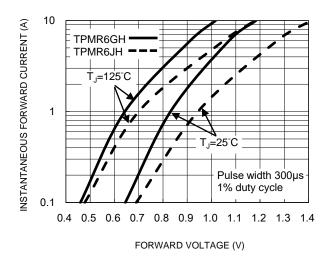
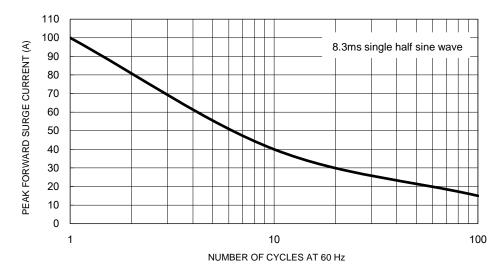


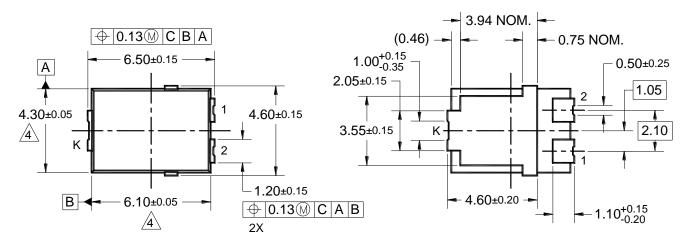
Fig.5 Maximum Non-Repetitive Forward Surge Current

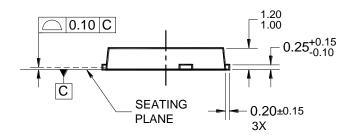


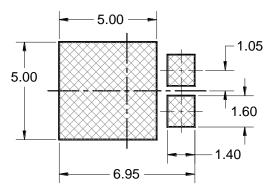


PACKAGE OUTLINE DIMENSIONS

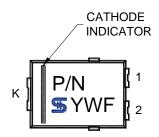
TO-277A (SMPC4.6U)







SUGGESTED PAD LAYOUT



MARKING DIAGRAM

P/N = MARKING CODE YW = DATE CODE F = FACTORY CODE NOTES: UNLESS OTHERWISE SPECIFIED

- 1. ALL DIMENSIONS ARE IN MILLIMETERS.
- 2. DIMENSIONING AND TOLERANCING PER ASME Y14.5M-1994.
- 3. PACKAGE OUTLINE REFERENCE: JEDEC TO-277 ISSUE A.
- MOLDED PLASTIC BODY DIMENSIONS DO NOT INCLUDE MOLD LASH, PROTRUSIONS OR GATE BURRS.
- 5. DWG NO. REF: HQ2SD07-SMPC4.6U-031 REV A.



Taiwan Semiconductor

Notice

Specifications of the products displayed herein are subject to change without notice. TSC or anyone on its behalf assumes no responsibility or liability for any errors or inaccuracies.

Purchasers are solely responsible for the choice, selection, and use of TSC products and TSC assumes no liability for application assistance or the design of Purchasers' products.

Information contained herein is intended to provide a product description only. No license, express or implied, to any intellectual property rights is granted by this document. Except as provided in TSC's terms and conditions of sale for such products, TSC assumes no liability whatsoever, and disclaims any express or implied warranty, relating to sale and/or use of TSC products including liability or warranties relating to fitness for a particular purpose, merchantability, or infringement of any patent, copyright, or other intellectual property right.

The products shown herein are not designed for use in medical, life-saving, or life-sustaining applications. Customers using or selling these products for use in such applications do so at their own risk and agree to fully indemnify TSC for any damages resulting from such improper use or sale.